

TRS-ActiveCare
Rates and Benefits
Changes for FY 2023



Katrina Daniel, Chief Health Care Officer, TRS
Melanie Ingleby (FSA), Senior Health Care
Actuary, TRS
Kirsten Schatten (ASA, FCA, MAAA), Senior

Kirsten Schatten (ASA, FCA, MAAA), SeniorVice President, Segal ConsultingApril 2022













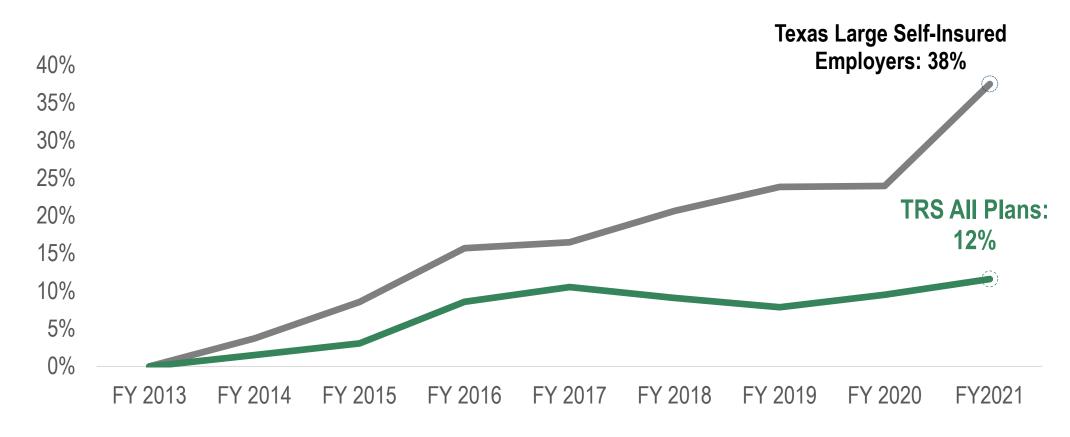




Self-Insured Cost Growth

Per Member Cost Growth Has Been Lower at TRS than Texas Peers

Cumulative Increase in Per Member Allowed Charges Since 2013



Note: Allowed charges represent the cost to both the plan and participants. TRS plans include all self-insured plans. Milliman data for Texas-ASO does not include pharmacy rebates. Excluding rebates from TRS All Plans would increase cumulative growth to 17%. This comparison does not adjust for changes in plan design or demographics over time.

TRS-ActiveCare Self-Insured Rates and Benefits Summary

- No rate increases for TRS-ActiveCare self-insured plans
- State directed federal funds to keep premiums from rising
- Transition to regional rating

TRS-ActiveCare Statewide Average Rate Changes

	FY 2023 Total Monthly Premium	Change from 2022	Median Participant Contribution*
TRS-ActiveCare Primary			
Employee Only	\$397	-\$20	\$80
Employee & Spouse	\$1,119	-\$57	\$769
Employee & Children	\$715	-\$36	\$395
Employee & Family	\$1,337	-\$68	\$1,002
TRS-ActiveCare Primary+			
Employee Only	\$497	-\$45	\$172
Employee & Spouse	\$1,222	-\$112	\$897
Employee & Children	\$805	-\$74	\$485
Employee & Family	\$1,535	-\$140	\$1,185

TRS-ActiveCare Statewide Average Rate Changes

	FY 2023 Total Monthly Premium	Change from 2022	Median Participant Contribution*
TRS-ActiveCare HD			
Employee Only	\$412	-\$17	\$95
Employee & Spouse	\$1,160	-\$49	\$835
Employee & Children	\$741	-\$31	\$424
Employee & Family	\$1,387	-\$58	\$1,054
TRS-ActiveCare 2			
Employee Only	\$1,013	\$0	\$695
Employee & Spouse	\$2,402	\$0	\$2,077
Employee & Children	\$1,507	\$0	\$1,190
Employee & Family	\$2,841	\$0	\$2,516

TRS-ActiveCare Benefit Changes

No new enrollment in AC-2

Benefit	Primary		Primary+ & AC 2		HD	
	FY2022	FY2023	FY2022	FY2023	FY2022	FY2023
Teladoc consultation fee	\$0	\$12	\$0	\$12	\$30	\$42
Insulin Out-of-Pocket Costs	30% after deductible	\$25 copay for 31-day supply; \$75 for 61-90	25% after deductible	\$25 copay for 31-day supply; \$75 for 61-90		No Change
Individual In-Network MOOP Family In-Network MOOP		No Change		No Change	\$7,000 \$14,000	\$7,050 \$14,100
Specialty Drugs Not Eligible for PrudentRx Specialty Drugs Eligible for PrudentRx*	Ded, 30% Ded, 30%	Ded, 30% 0%*	Ded, 20% Ded, 20%	Ded, 30% 0%*		No Change

^{*}Participants that decline enrollment in PrudentRx will pay 30% coinsurance after deductible. For drugs that are PrudentRx eligible and members participate, deductible is waived and there is no member cost sharing..

MOOP = Maximum Out of Pocket

TRS-ActiveCare Enhancements



- Insulin costs capped on Primary plans and AC 2
- Maintained a no-cost telemedicine option
- Expanded coverage for breast cancer screening to comply with SB 1065
- Expanded coverage for colorectal cancer screening to align with USPTF
- PrudentRX copay optimization program for Primary and AC 2 plans
- Expanded member rewards to all shoppable services

TRS-ActiveCare Benefit Changes: Enhanced Member Rewards

Member Rewards

- Allows members to shop for health care services and earn rewards
- Expanding to include all shoppable services
- Enhancing so that members can earn % of cost savings to plan
- Each member can earn up to \$599 per year
- Implementing limited purpose HRA for HD plan
- Balances transfer plans with members



TRS-ActiveCare FY23 Benefits Summary

Benefit	Primary	HD	Primary+
Individual In-Network Medical Deductible Family In-Network Medical Deductible	\$2,500 \$5,000	\$3,000 \$6,000	\$1,200 \$3,600
Prescription Drug Deductible	Integrated	Integrated	\$200
In-Network Coinsurance	30%	30%	20%
Out-of-Network Coinsurance	N/A	50%	N/A
Individual In-Network MOOP Family In-Network MOOP	\$8,150 \$16,300	\$7,050 \$14,100	\$6,900 \$13,800
Primary Care Physician	\$30	Ded,Coins	\$30
Specialty	\$70	Ded,Coins	\$70
Therapy	\$30	Ded,Coins	\$30
Generic Rx	Certain Rxs \$0; \$15	Certain Rxs \$0; Ded, 20%	\$15
Pref Brand Rx	Ded, 30%	Ded, 25%	Ded, 25%
Non-Pref Brand Rx	Ded, 50%	Ded, 50%	Ded, 50%
Specialty Rx Specialty Rx Eligible for PrudentRx*	Ded, 30% 0%	Ded, 20% N/A	Ded, 30% 0%

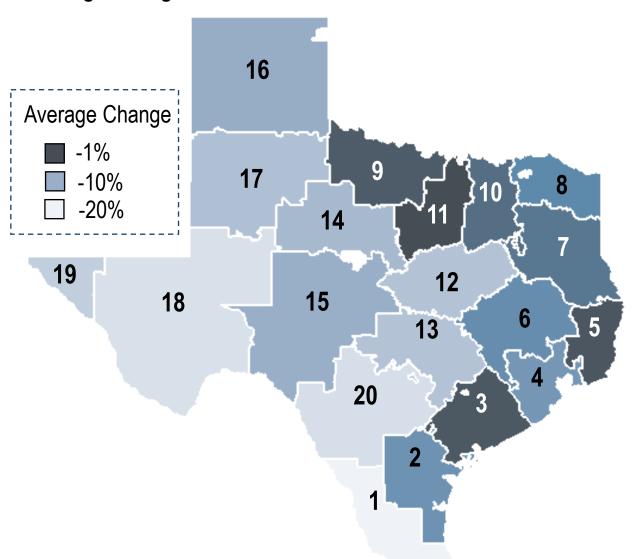
*Participants that decline enrollment in PrudentRx will pay 30% coinsurance after deductible.



TRS-ActiveCare: Self-Insured Regional Rates

- There is no increase in the total premium charged by TRS to employers for any plan or tier for FY2022-23 self-insured plans.
- All regions are fully regional rated based on local cost of care.
- All regions will experience a decrease in the average total premium, ranging from ~1% to 20%.

Average Change in Rates from FY22 to FY23 Plan Years



TRS-ActiveCare: Self-Insured Regional Rates

FY23 Total Premium (Change from FY22)

Plan	Tier	ESC 1 – Edinburg Lowest Cost Region	ESC 5- Beaumont Highest Cost Region
Primary	Employee Only	\$331	\$417
	Employee Family	\$1,115	\$1,405
HD	Employee Only	\$341	\$429
	Employee Family	\$1,146	\$1,445
Primary+	Employee Only	\$415	\$527
	Employee Family	\$1,275	\$1,622
AC-2	Employee Only	\$1,013	\$1,013
	Employee Family	\$2,841	\$2,841

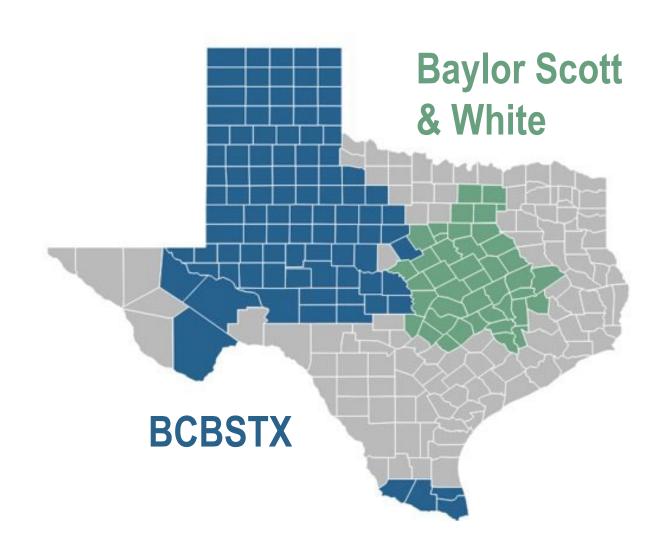
Total Premium = The Amount TRS Charges Employers, Participant Contributions are Determined by Employer Contribution Amounts

TRS-ActiveCare: Self-Insured Regional Rates

• Full list of rates for each region and benefits will be available on May 2nd at this location: https://www.trs.texas.gov/Pages/healthcare_trsactivecare_2022-23_plans.aspx



TRS-ActiveCare: Regional Health Maintenance Organizations (HMOs)



TRS-ActiveCare: Regional HMO Benefits

Proposed Benefit Changes:

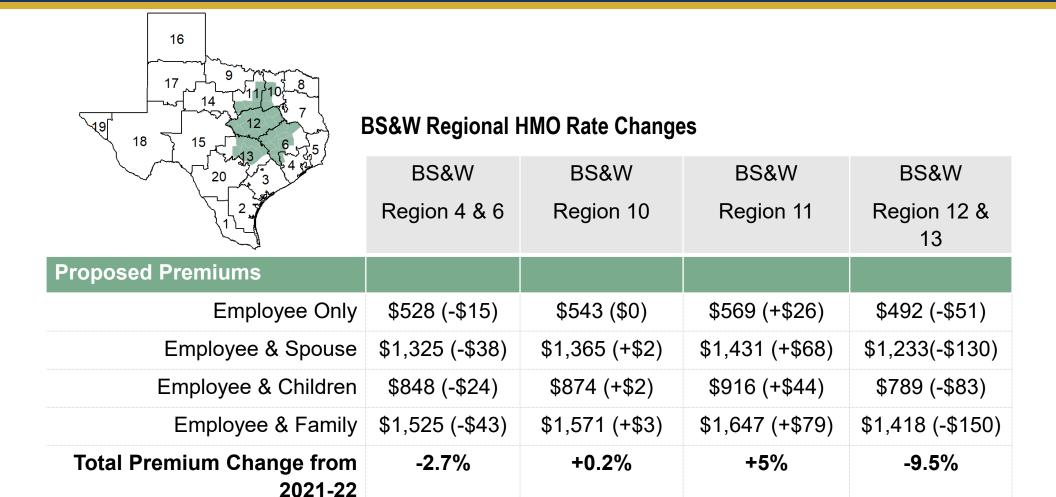
- No changes for South TX BCBS TX.
- No changes for West TX BCBS TX.

Baylor Scott and White HMO Benefit Changes

Benefit	FY2022	FY2023
Individual Medical Deductible Family Medical Deductible	\$1,150 \$3,450	\$1,900 \$4,750
Individual Maximum Out of Pocket Family Maximum Out of Pocket	\$7,450 \$14,900	\$8,000 \$15,000
Generic Prescription Drug Copay* for 30-day/90-day supply	\$10/\$25	\$12/\$30
Specialty Drug	15%/25% after deductible (preferred/nonpreferred)	25%/35% after deductible (preferred/nonpreferred)
Primary Care Physician	\$20 copay	\$15 copay

^{*}Deductible for generic drugs still waived.

TRS-ActiveCare: Regional HMO Rates



TRS-ActiveCare: Regional HMO Rates

BCBS HMO Rate Changes

	South TX	West TX
Proposed Premiums		
Employee Only	\$615 (+\$90)	\$690 (+\$93)
Employee & Spouse	\$1,484 (+\$220)	\$1,672 (+\$228)
Employee & Children	\$961 (+\$141)	\$1,084 (+\$147)
Employee & Family	\$1,580 (+\$234)	\$1,776 (+\$243)
Total Premium Change from 2021-22	+17.3%	+15.8%

Note that all dollar values have been rounded to nearest dollar. Actual premiums set in cents.

TRS-ActiveCare Outreach & Engagement

Plan Materials

20 Customized Plan Highlights Enrollment Guides ~1,000 Employers

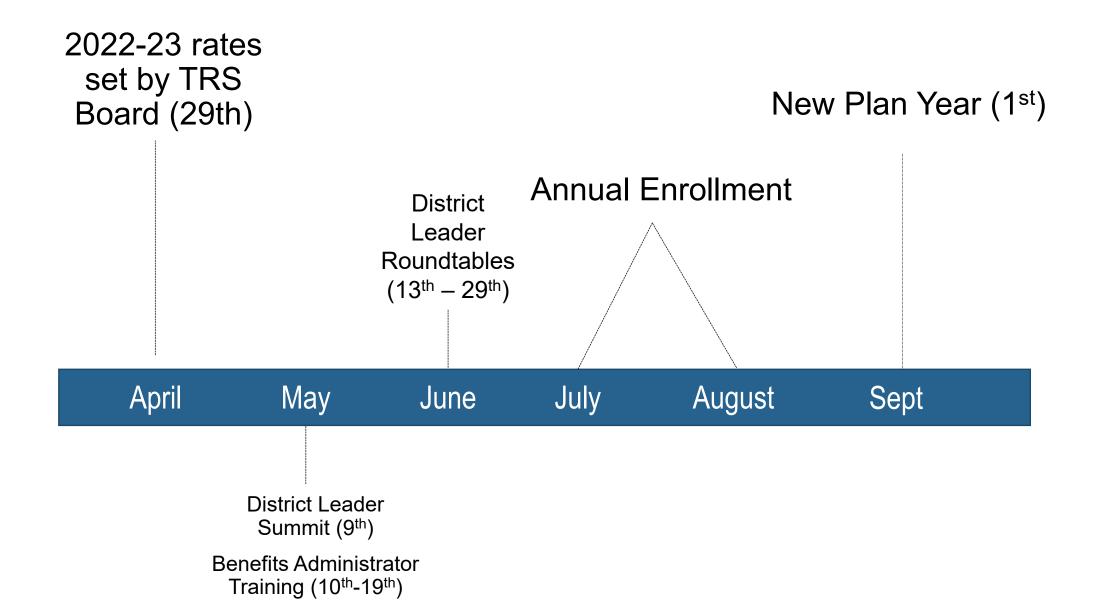
6K invites to in-person meetings 7 regional meetings

across the state in June

25K website views to regional rating page 50% email open rate

~1K to virtual meetings ~600 to BA Trainings ~300 to District Leader Summits

TRS-ActiveCare Key Dates



TRS-ActiveCare District Leader Roundtable Meetings

Zone	ESC Regions	Date	Location
East Texas	5, 7, 8	Monday June 13, 1PM	Lufkin
North Central	9, 10, 11	Tuesday June 14, 10AM	Irving
West Texas + EP (Hybrid)	16, 17, 18, 19	Thursday June 16, 2PM	Midland
Plains + Central Texas	12, 13, 14, 15	Wednesday, June 22, 2pm	Temple
Houston	4, 6	Thursday June 23, 10AM	Houston
South Texas	1, 20	Monday, June 27, 10AM	San Antonio
Gulf Coast	2, 3	Wednesday June 29, 10AM	Victoria

TRS-ActiveCare: Customized Communications

